



CB with **GT** Hook-to-lug Mount

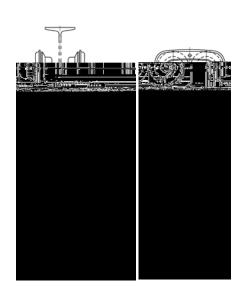


CB with **GT** Lug Mount

C B	Н	I A	N	D	C H	AIN	Н О	IST	WITH	I PT	PUS	SH '	TRO	LL	ΕY		SPI	ECI	FIC	ΑT	0 N	S 8	& D	I M E	E N S	ION	S	
Ca.		P.	d\&	c C	de de	Head (M . Rad &	F.a Ad	e W & ab B		a														Ne	S . W	W . Add'.
(T)) 1	Н		Ţ	e	Н	L&	C& e	S d.	0		()	(^L)	()	d (.)	()	(.)	(.)	(.)	(.)	(.)	('.)	()	(.)	(.)	W (_b)	w (₋b.)	(_b)
-	,	-		,				. 8	· · · 8	8	8	.8	8			.8			٠8					8	8.		,	
	,	-		,					··· 8	8	8	8	٠8					8							. 8			
-	,			, .		8						.,	.8		ક						.8						,	
	1	-	`			8	1																					. 8
	,	-		,										-∙8	3		.8											
	ļ	-		,	-			8																		8	8	
8	,		8		8			8	3	8									-									



CB with PT Hook-to-lug Mount



CB with PT Lug Mount



		ı





